

#### TERRILL HALL EMERGENCY GUIDELINES

Call or text 911 in life threatening emergencies





FIRE BOMB THREAT





GAS LEAK

HAZMAT





SEVERE WEATHER

HAZMAT



MEDICAL EMERGENCY



ACTIVE THREAT

#### **Evacuation**

PROMPTS: Fire alarm, direction from the UNT Police or City of Denton Fire Department, an Eagle Alert, a visibly life-threatening situation

- Gather those around you and quickly leave through the nearest exit.
- Ask those around you with limited mobility if they need help and provide assistance, as able.
- If you take notice of someone unable to evacuate, note their location and tell first responders as soon as possible.
- Those with access and functional needs should immediately go to the nearest fire refuge area and call 911.
- Move at least 200 feet away from the building and stay off fire lanes.
- Comply with directions from first responders.

#### **Shelter**

#### PROMPTS: Eagle Alert, Outdoor Warning Sirens

- Go indoors immediately.
- Seek shelter on the lowest level of the building, away from windows and exterior walls.
- For tornadoes: Encourage others to shield their head and neck with arms and putting material such as furniture and blankets around themselves.
- If the event is HAZMAT related, completely turn off or seal off all external air sources including windows, doors, and air vents.
- Stay in shelter until an Eagle Alert is sent telling you it's safe to leave.

#### **Respond to a Medical Emergency**

- Call 911 (or have someone call 911 for you).
- Send others to get an AED and to meet first responders at the door.
- Ask the individual if you have their permission to assist them.
  - If **YES**, provide first aid to the extent that you feel able.
  - If **NO**, move away from the individual and wait for first responders.
  - If **unconscious**, you have implied consent to provide assistance, as long as you are not negligent.
- Assist paramedics as needed when they arrive.
- Gather info and report the incident to Risk Management Services.

#### Run. Hide. Fight. (Active Threat)

PROMPTS: Eagle Alert; successive, loud shot noises; groups of individuals running and screaming

- RUN and escape the active threat if possible.
- HIDE from the active threat if escape is not possible.
- FIGHT the attacker as a last resort and commit to your actions.

## **CAMPUS EMERGENCY CONTACTS**

Any life-threatening emergency Active threat Acts or threats of violence Bomb threat Fire Hostage situation Life-threatening hazardous materials release Medical emergencies Natural gas leak Suicidal person Violent civil disturbance or demonstration Violent/threatening/hostile individual	911 Call or text 911 in life- threatening emergencies
Any non-emergency concerns Civil disturbance or demonstration Disruptive person Elevator failure Suspicious person	<b>UNT Police</b> 940-565-3000
Maintenance-related issues Power outage Water leak or flooding Property damage	<b>UNT Facilities</b> 940-565-2700
Minor hazardous materials release	UNT Risk Management 940-565-2109

If you are unsure if a situation is or is not an emergency, always call **911**.

# TERRILL HALL EMERGENCY LOCATIONS AND SUPPLIES



#### Shelter Areas

- First Floor: Shelter in the main interior hallway and restrooms
- Second & Third Floor: main interior hallway on the second floor

Evacuation Assembly Area

#### Evacuation Assembly Area

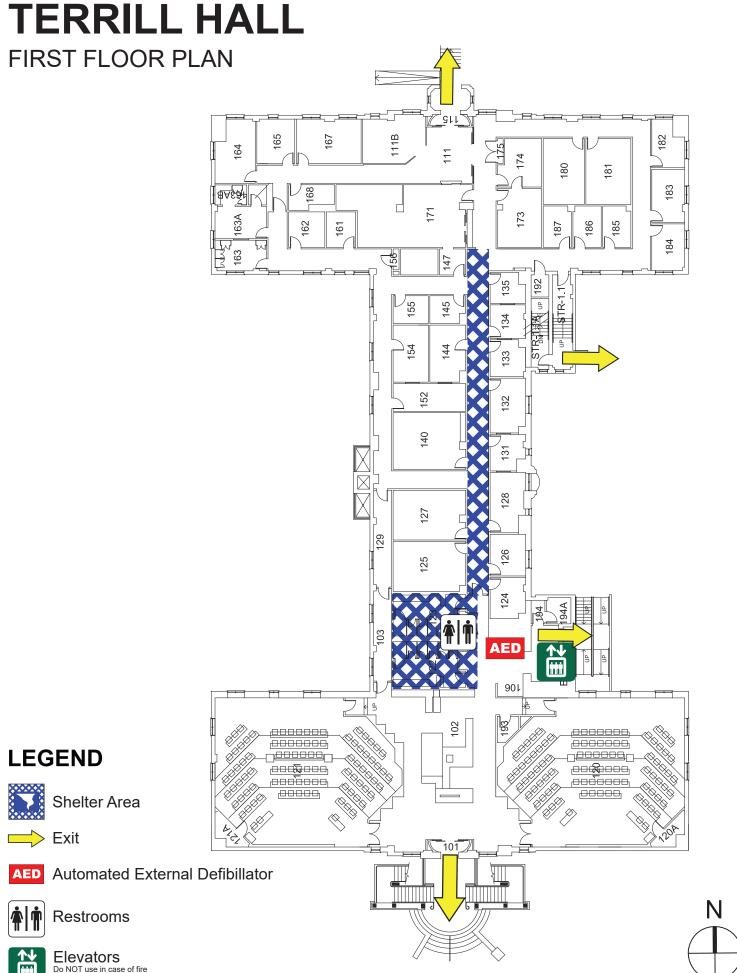
- Proceed to Parking Lot 9
  west of Terrill Hall, unless
  directed to go elsewhere by
  first responders or an
  Eagle Alert.
- Wait to re-enter the building until UNT Police or Denton Fire Department gives the all-clear.
- **Note:** Never put yourself in danger during an evacuation.





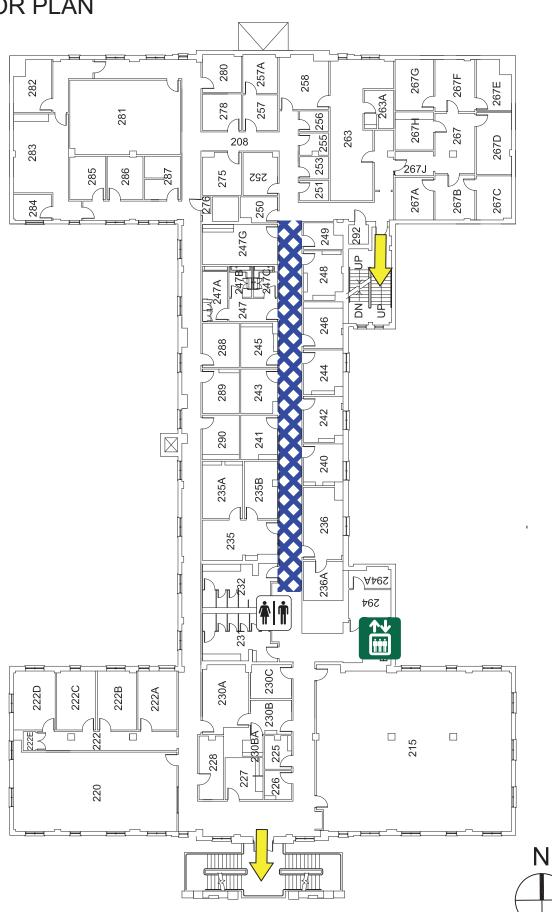
#### Medical Emergency Related Equipment

• AEDs: first floor next to Room 124



## **TERRILL HALL**

### SECOND FLOOR PLAN



### **LEGEND**



Shelter Area



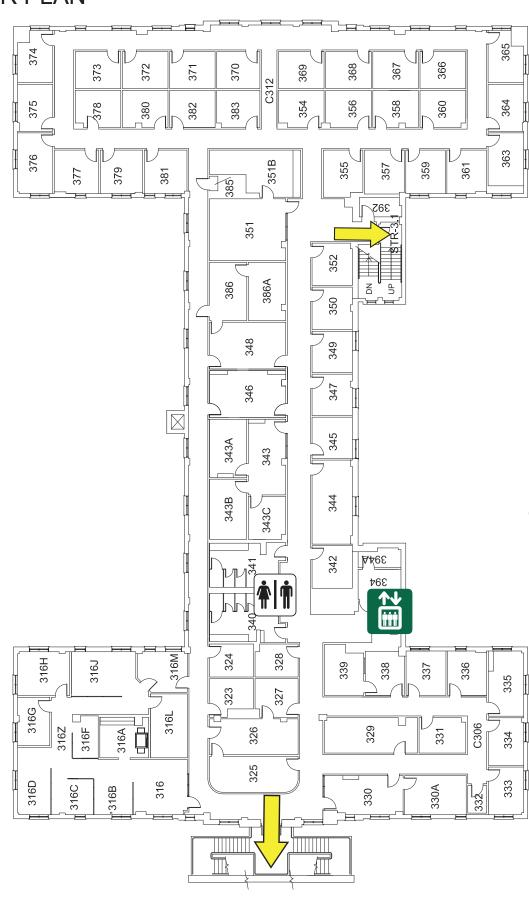


Restrooms



## TERRILL HALL

#### THIRD FLOOR PLAN



### **LEGEND**







