

Emergency Procedures for Maple Street Hall

1621 Maple St, Denton, TX 76201

Shelter

You may need to take shelter for severe weather (most common) or a hazardous materials release.

During an incident requiring individuals to take **shelter**, all building occupants should immediately move to the designated Tornado Shelter Areas in the building. If unable to safely move to the designated shelter area, seek shelter in a windowless interior room or hallway on the lowest floor of the building.

Residents and other building occupants should take shelter in the interior hallways and restrooms on the lowest level of their respective wing. Avoid standing near windows, exterior walls, and doors made of glass.

Evacuation

If you need to evacuate the building—for a fire, bomb threat, gas leak, or other event—all building occupants should immediately move to the nearest EXIT. Once outside, proceed to the designated Evacuation Assembly Area. If unable to safely move to the designated Evacuation Assembly Area, contact your RA to let them know you are safe and inform them of your whereabouts.

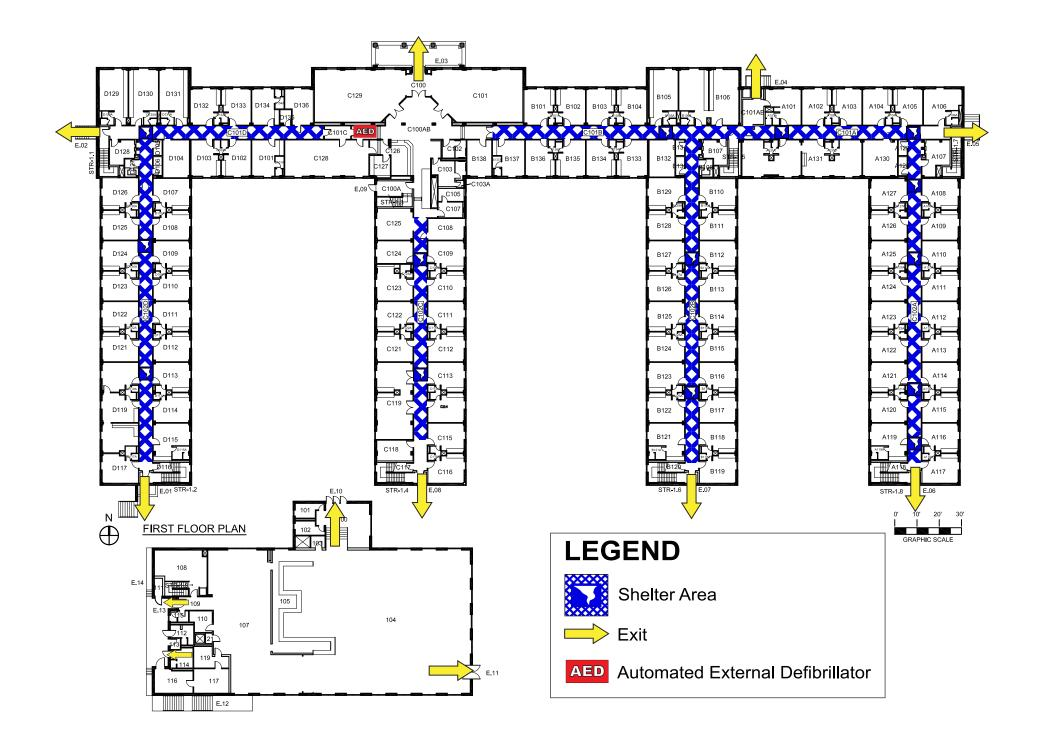
Persons with mobility impairments who are unable to safely exit the building should be moved to a designated **Area of Refuge** (also called a **Fire Refuge Area**) and await assistance from emergency responders.

Residents and other building occupants should congregate to the southeast corner of Parking Lot 23, south of Maple Street Hall.

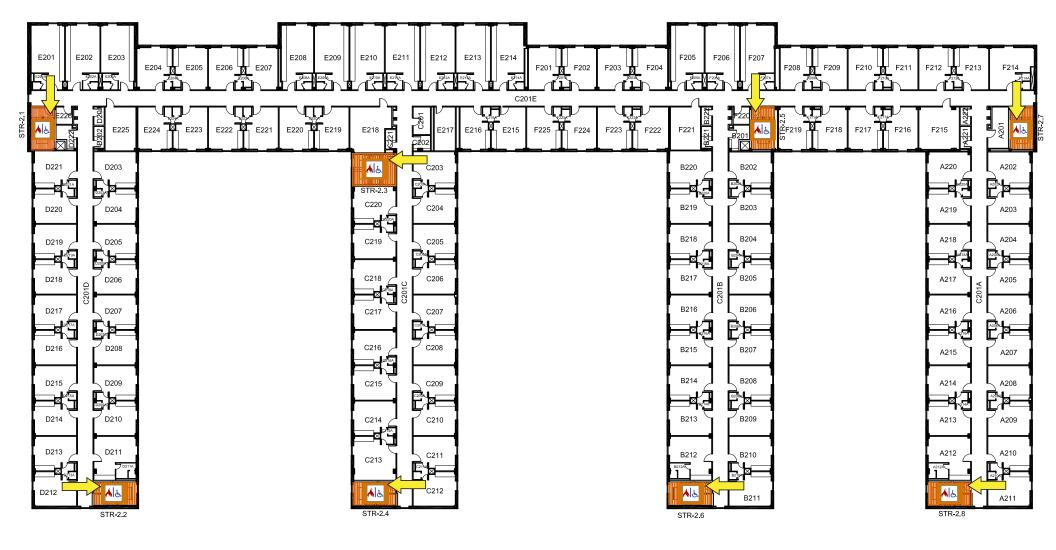
For more information on what to do in a specific emergency situation, refer to the UNT Emergency Guidelines on <u>www.emergency.unt.edu</u> or the Mean Green Ready app. **Call 911 in an emergency!**



MAPLE STREET HALL



MAPLE STREET HALL



SECOND FLOOR PLAN

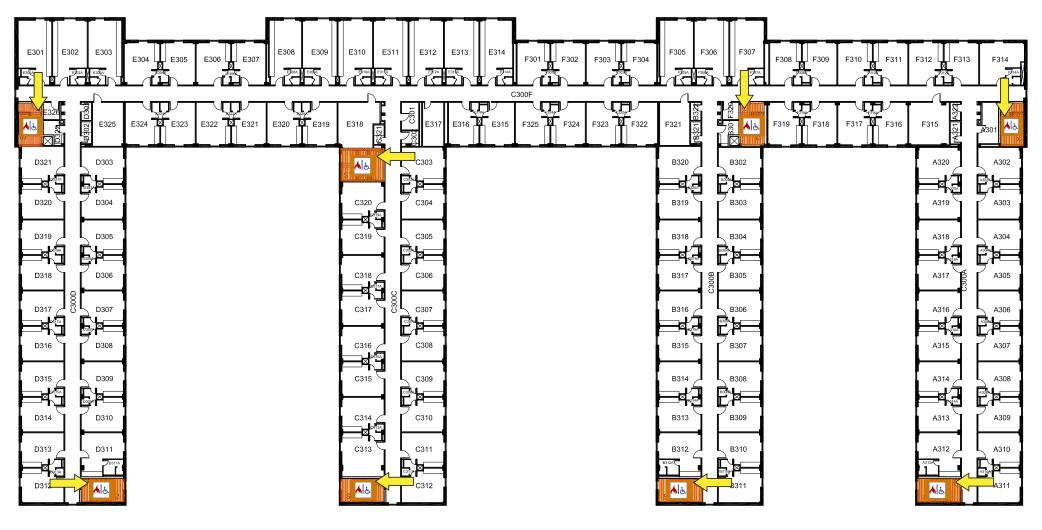
Ν

 \oplus





MAPLE STREET HALL



THIRD FLOOR PLAN

Ν

 \oplus

