

Emergency Procedures for Hickory Hall

1417 W. Hickory St., Denton, TX 76201

Shelter

You may need to take shelter for severe weather (most common) or a hazardous materials release.

During an incident requiring individuals to take **shelter**, all building occupants should immediately move to the designated Tornado Shelter Areas in the building. If unable to safely move to the designated shelter area, seek shelter in a windowless interior room or hallway on the lowest floor of the building.

All building occupants should take shelter in the interior hallways on the first floor of the building. Avoid standing near windows, exterior walls, and doors made of glass.

Evacuation

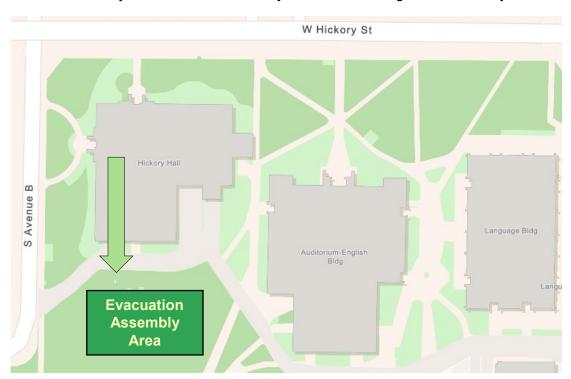
If you need to evacuate the building—for a fire, bomb threat, gas leak, or other event—all building occupants should immediately move to the nearest EXIT. Once outside, proceed to the designated Evacuation Assembly Area. If unable to safely move to the designated assembly area,

contact one or more members of your department or unit to let them know you are safe and your whereabouts.

Persons with mobility impairments who are unable to safely exit the building should be moved to a designated **Fire Refuge Area** and await assistance from emergency responders.

All building occupants should immediately evacuate the building and proceed to the grassy area on the south side of the building.

For more information on what to do in a specific emergency situation, refer to the UNT Emergency Guidelines on www.emergency.unt.edu or the Mean Green Ready app. Call 911 in an emergency!



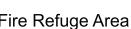
LEGEND

HICKORY HALL

BASEMENT FLOOR PLAN



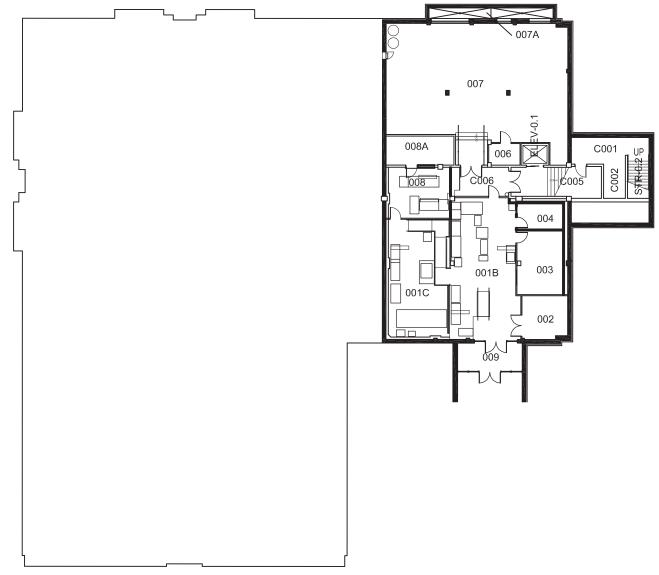
Shelter Area








AED Automated External Defibrillator







LEGEND



Shelter Area



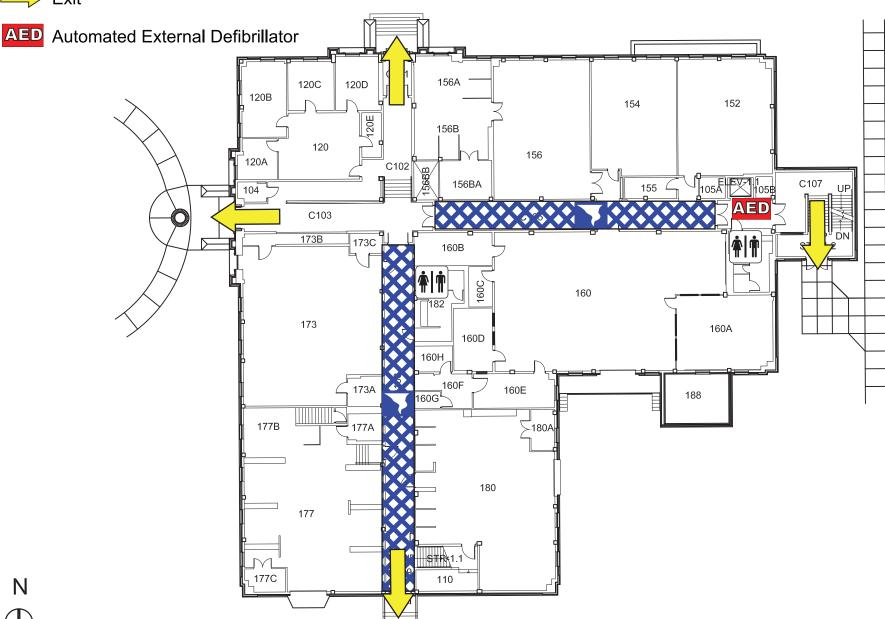
ત્રીહે Fire Refuge Area



> Exit







HICKORY HALL

FIRST FLOOR PLAN





LEGEND



HICKORY HALL







