

EAGLE LANDING DINING HALL BUILDING EMERGENCY GUIDELINES

Call or text 911 in life threatening emergencies

FIRE BOMB THREAT GAS HAZMAT LEAK HAZMAT SEVERE WEATHER MEDICAL EMERGENCY



PROMPTS: Fire alarm, direction from the UNT Police or City of Denton Fire Department, an Eagle Alert, a visibly life-threatening situation

- Gather those around you and quickly leave through the nearest exit.
- Ask those around you with limited mobility if they need help and provide assistance, as able.
- If you take notice of someone unable to evacuate, note their location and tell first responders as soon as possible.
- Those with access and functional needs should immediately go to the nearest fire refuge area and call 911.
- Move at least 200 feet away from the building and stay off fire lanes.
- Comply with directions from first responders.

Shelter

PROMPTS: Eagle Alert, Outdoor Warning Sirens

- Go indoors immediately.
- Seek shelter on the lowest level of the building, away from windows and exterior walls.
- For tornadoes: Encourage others to shield their head and neck with arms and putting material such as furniture and blankets around themselves.
- If the event is HAZMAT related, completely turn off or seal off all external air sources including windows, doors, and air vents.
- Stay in shelter until an Eagle Alert is sent telling you it's safe to leave.

Medical Emergency

- Call 911 (or have someone call 911 for you).
- Send others to get an AED and to meet first responders at the door.
 - Ask the individual if you have their permission to assist them.
 - If **YES**, provide first aid to the extent that you feel able.
 - If **NO**, move away from the individual and wait for first responders.
 - If **unconscious**, you have implied consent to provide assistance, as long as you are not negligent.
- Assist paramedics as needed when they arrive.
- Gather info and report the incident to Risk Management Services.

Run. Hide. Fight.

PROMPTS: Eagle Alert; successive, loud shot noises; groups of individuals running and screaming

- RUN and escape the active threat if possible.
- HIDE from the active threat if escape is not possible.
- FIGHT the attacker as a last resort and commit to your actions.

ACTIVE THREAT

CAMPUS EMERGENCY CONTACTS

Any life-threatening emergency Active threat Acts or threats of violence Bomb threat Fire Hostage situation Life-threatening hazardous materials release Medical emergencies Natural gas leak Suicidal person Violent civil disturbance or demonstration Violent/threatening/hostile individual	Call or text 911 in life- threatening emergencies 911
Any non-emergency concerns Civil disturbance or demonstration Disruptive person Elevator failure Suspicious person	<i>UNT Police</i> 940-565-3000
Maintenance-related issues Power outage Water leak or flooding Property damage	<i>UNT Facilities</i> 940-565-2700
Minor hazardous materials release	UNT Risk Management 940-565-2109

If you are unsure if a situation is or is not an emergency, always call 911.

EAGLE LANDING EMERGENCY LOCATIONS AND SUPPLIES



Evacuation

Assembly Area

Shelter Areas

 Drink/Condiment Station, Dish Return Station, Veggie Prep Station, Meat Prep Station, Storage Room, Staff Locker Area, 1st Floor Stairwell (by dish return area), 1st Floor Restrooms, Mezzanine Stairwell, 2nd Floor Restrooms, and 2nd Floor Stairwells.

Evacuation Assembly Area

• Parking Lot 33 (East of the Welcome Center), *unless directed to go elsewhere by first responders or an Eagle Alert*.





Medical Emergency Related Equipment

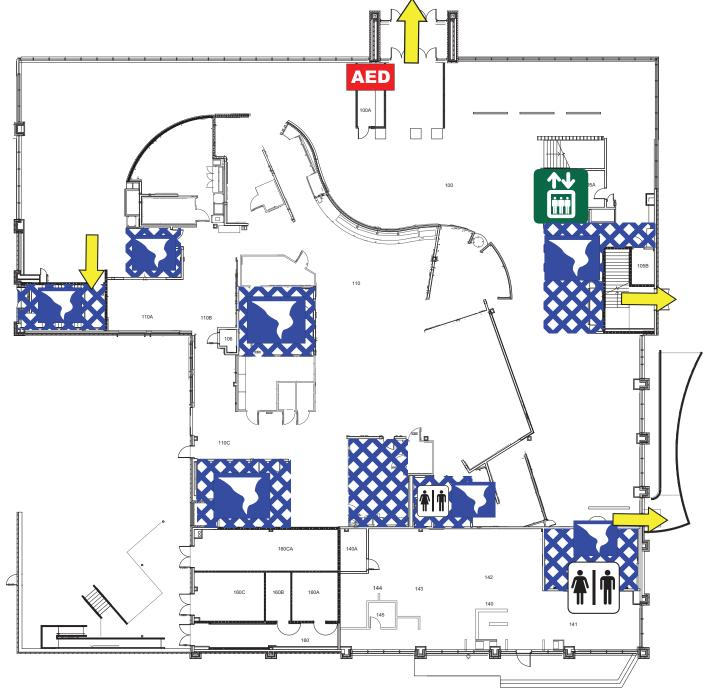
- First Aid Kits: Located in the office area.
- **AEDs:** Located in the manager's office on the 1st floor and on the North Wall by the elevator on the 2nd floor.
- **Fire Extinguishers:** Level 1: on the wall against the restrooms by Wood Grill and the retail kitchen, on the wall behind the elevator by Leaf, and on the wall by the stairwell near Bakersville. Level 2: on the wall by the stairwell nearest the elevator.



Fire Refuge Areas: A temporary haven from the effects of a fire or other emergency that would normally require evacuation.

• Located on the west side stair well on the 2nd floor, by the restrooms.

EAGLE LANDING FIRST FLOOR PLAN



LEGEND



Exit



Elevator Do NOT use in case of fire

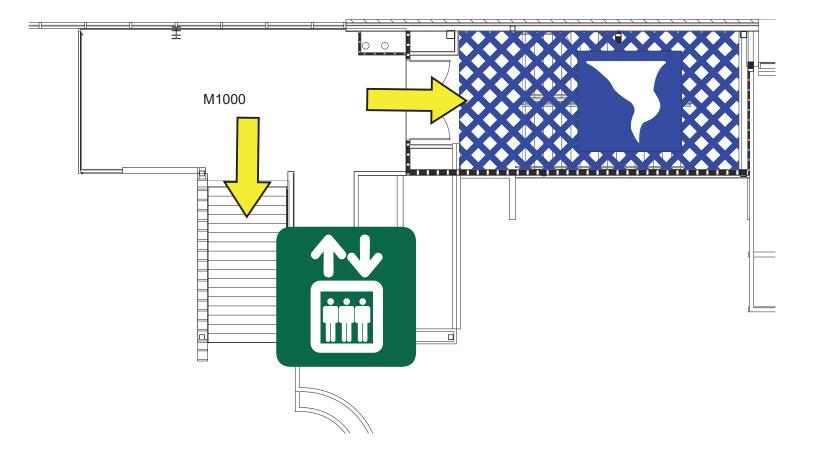


Restooms

Shelter Area



EAGLE LANDING MEZZANINE FLOOR PLAN





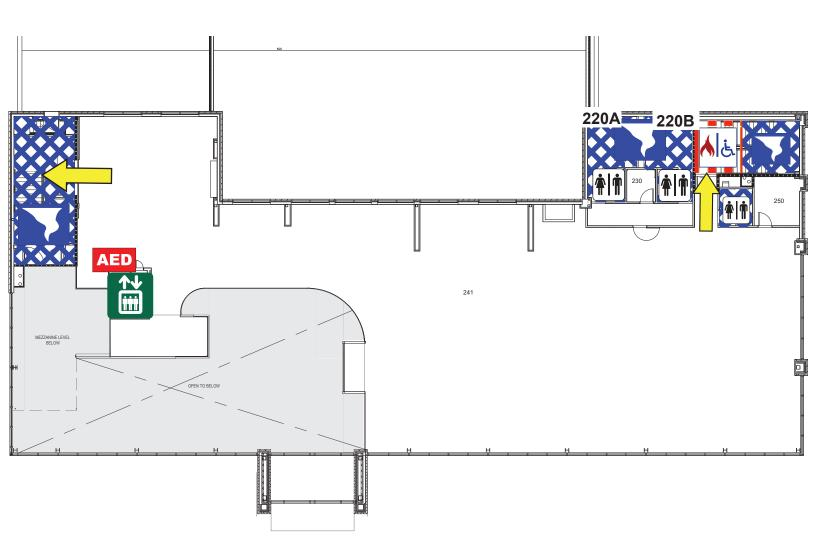
Exit





Shelter Area

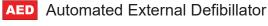
EAGLE LANDING SECOND FLOOR PLAN



Ν

LEGEND









Elevator Do NOT use in case of fire



Fire Refuge Area



Restooms

