

AUDITORIUM-ENGLISH BUILDING EMERGENCY GUIDELINES

Call or text 911 in life threatening emergencies

FIRE BOMB THREAT GAS HAZMAT LEAK HAZMAT SEVERE WEATHER MEDICAL EMERGENCY



Evacuation

PROMPTS: Fire alarm, direction from the UNT Police or City of Denton Fire Department, an Eagle Alert, a visibly life-threatening situation

- Gather those around you and quickly leave through the nearest exit.
- Ask those around you with limited mobility if they need help and provide assistance, as able.
- If you take notice of someone unable to evacuate, note their location and tell first responders as soon as possible.
- Those with access and functional needs should immediately go to the nearest fire refuge area and call 911.
- Move at least 200 feet away from the building and stay off fire lanes.
- Comply with directions from first responders.

Shelter

PROMPTS: Eagle Alert, Outdoor Warning Sirens

- Go indoors immediately.
- Seek shelter on the lowest level of the building, away from windows and exterior walls.
- For tornadoes: Encourage others to shield their head and neck with arms and putting material such as furniture and blankets around themselves.
- If the event is HAZMAT related, completely turn off or seal off all external air sources including windows, doors, and air vents.
- Stay in shelter until an Eagle Alert is sent telling you it's safe to leave.

Respond to a Medical Emergency

- Call 911 (or have someone call 911 for you).
- Send others to get an AED and to meet first responders at the door.
 - Ask the individual if you have their permission to assist them.
 - If **YES**, provide first aid to the extent that you feel able .
 - If **NO**, move away from the individual and wait for first responders.
 - If **unconscious**, you have implied consent to provide assistance, as long as you are not negligent.
- Assist paramedics as needed when they arrive.
- Gather info and report the incident to Risk Management Services.

Run. Hide. Fight. (Active Threat)

PROMPTS: Eagle Alert; successive, loud shot noises; groups of individuals running and screaming

- RUN and escape the active threat if possible.
- HIDE from the active threat if escape is not possible.
- FIGHT the attacker as a last resort and commit to your actions.

CAMPUS EMERGENCY CONTACTS

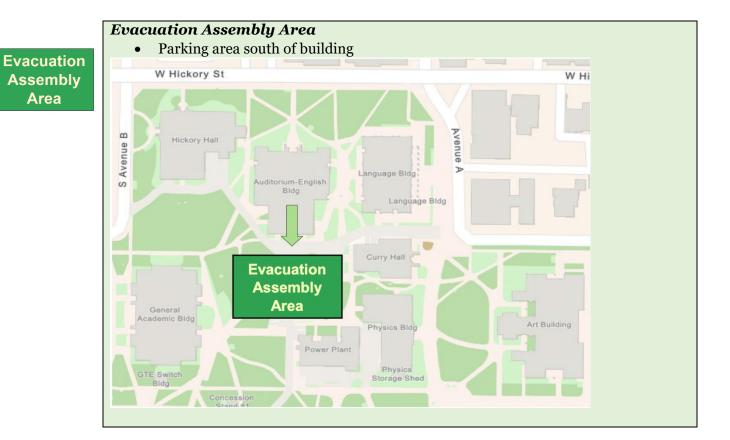
tive threat of violence omb threat Fire e situation als release hergencies al gas leak dal person onstration	Any life-threatening emergency Active threat Acts or threats of violence Bomb threat Fire Hostage situation Life-threatening hazardous materials release Medical emergencies Natural gas leak Suicidal person Violent civil disturbance or demonstration Violent/threatening/hostile individual
InstrationUNT PoliceIve person940-565-3000	Any non-emergency concerns Civil disturbance or demonstration Disruptive person Elevator failure Suspicious person
ver outage UNT Facilities 940-565-2700	Maintenance-related issues Power outage Water leak or flooding Property damage
als release UNT Risk Management 940-565-2109	Minor hazardous materials release

If you are unsure if a situation is or is not an emergency, always call **911**.

AUDITORIUM-ENGLISH BUILDING EMERGENCY LOCATIONS AND SUPPLIES

Shelter Areas

- Basement: Hallway C105, west side, between rooms 016/014 and the under floor space
- 1st Floor: All interior 100 series rooms





Medical Emergency Related Equipment

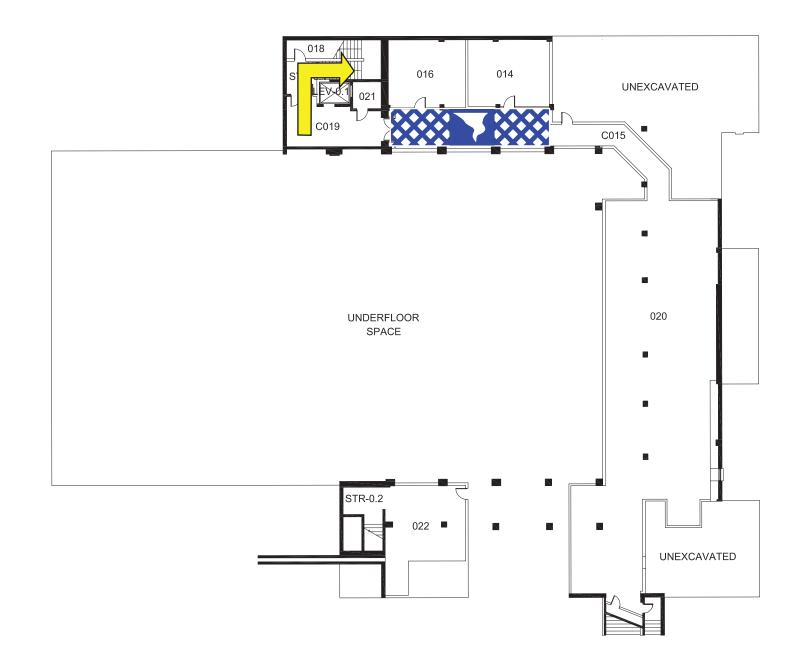
- First Aid Kits:
- Stop the Bleed Kits:
- AEDs: North side of building outside room 107



Fire Refuge Areas: A temporary haven from the effects of a fire or other emergency that would normally require evacuation.

- Stairwells leading to and from all floors
- Stairwells also contain evacuation chairs

AUDITORIUM - ENGLISH BUILDING BASEMENT FLOOR PLAN




LEGEND



Shelter Area

Fire Refuge Area

Exit

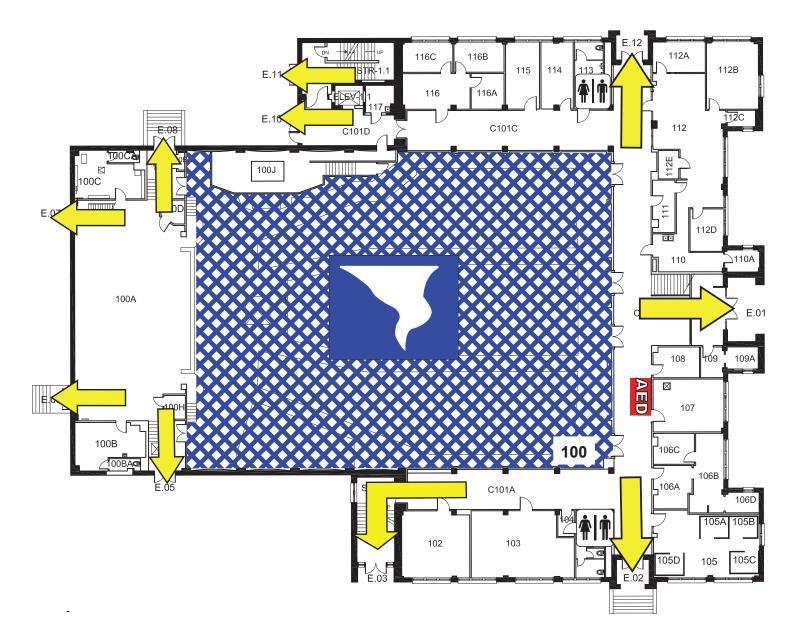


ÐΝ

AED Automated External Defibrillator

AUDITORIUM - ENGLISH BUILDING

FIRST FLOOR PLAN



LEGEND



Shelter Area

Fire Refuge Area

Exit



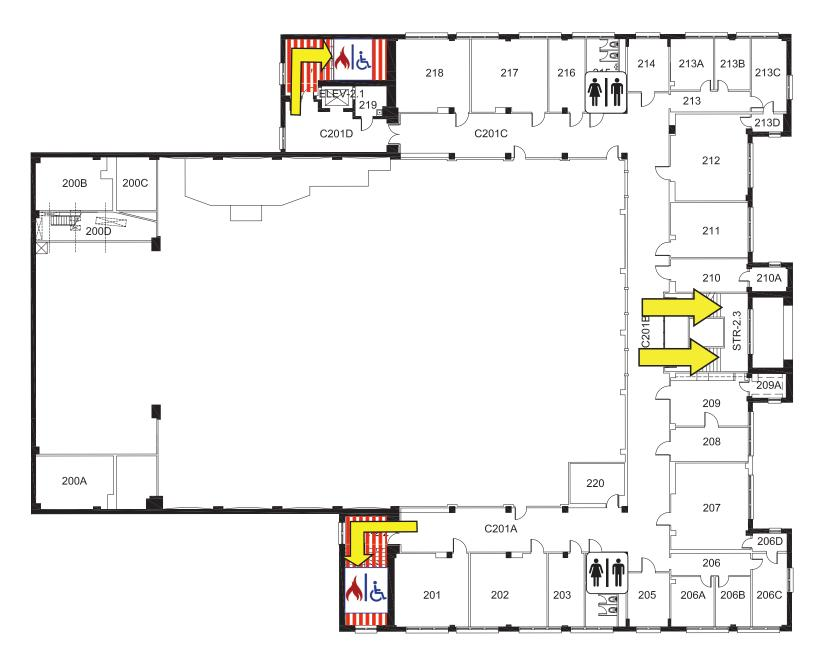


AED Automated External Defibrillator



AUDITORIUM - ENGLISH BUILDING

SECOND FLOOR PLAN



LEGEND



Shelter Area

Fire Refuge Area



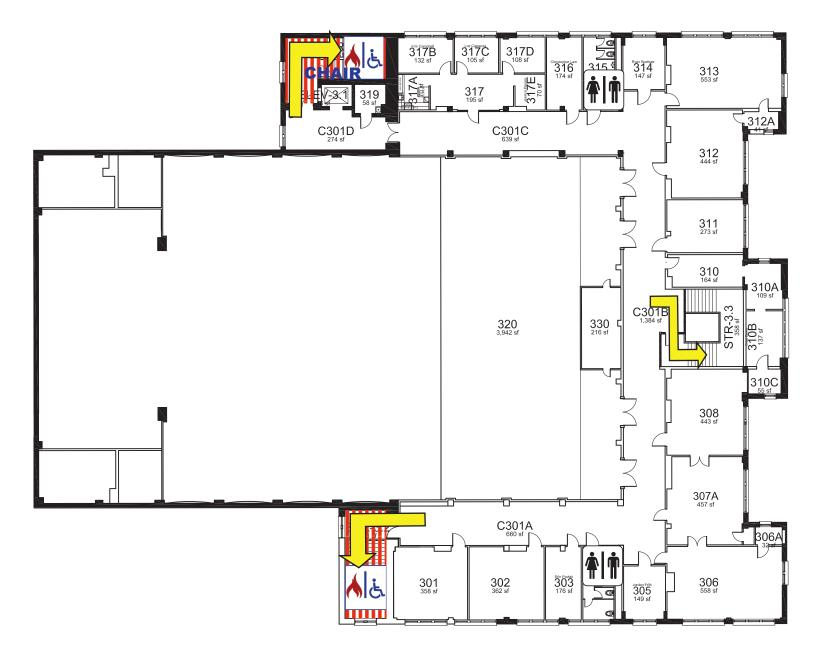
Ν

GRAPHIC SCALE

AED Automated External Defibrillator

AUDITORIUM - ENGLISH BUILDING

THIRD FLOOR PLAN



LEGEND



AED Automated External Defibrillator

CHAIR Evacuation Chair



